# PERFORMANCE SUMMARY REPORT

## Saddle River School District

### 2018-2019

#### Total students: 155

- Economically Disadvantaged: 0.6%
- Students with Disabilities: 15.5%
- English Learners: 0.0%

County: Bergen Superintendent: Dr. Gina Cinotti 97 E. Allendale Road Saddle River, NJ 07458 https://www.wandellschool.org/ 201-327-0727 x207

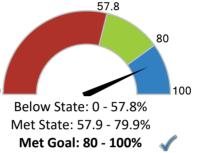
- Grades offered: PK-05
- Student to Teacher Ratio: 7:1
- Teacher Average Experience (years): 17.0

Are students at risk?

## How did students perform on assessments?

Students that met or exceeded expectations on statewide assessments

## **English Language Arts** 86.6% 57.8



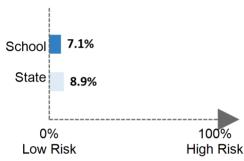
## Math 81.7% 44.4 80 100 Below State: 0 - 44.4% Met State: 44.5 - 79.9%

Q

Met Goal: 80 - 100%

#### of days enrolled **Chronic Absenteeism**

Students that were absent for 10% or more



How does student growth compare to other students?

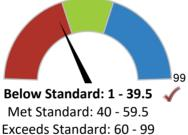
#### **Median Student Growth Percentile**

Each student gets a student growth percentile from 1 to 99 for English (4th to 8th grade) and Math (4th to 7th grade) that explains their progress compared to students who had similar test scores in the past. If the student growth percentiles for all students in the school are ordered from smallest to largest, the median student growth percentile is the percentile in the middle of that list.

## **English Language Arts** 33 40 60

99 Below Standard: 1 - 39.5 Met Standard: 40 - 59.5 Exceeds Standard: 60 - 99





#### Learn More about this district by viewing the detailed report or by clicking any of the " Q" icons on the page. www.state.nj.us/education How to Start Conversations with school community members and ask www.njschooldata.org use this questions. Use our guides for suggestions. report? Engage with your school communities to identify where schools reportcard@doe.nj.gov 3 are doing well and where they can improve.